Once the two phases are completed, draw as many tokens from the bag as needed to fill the empty spaces of the 4 areas on the Forest board.

Then the next player's turn begins.



If the next player is the 1st player, they must move the Sun token one number to the right.

This marks the beginning of a new round.



# End of the Game

The game ends once the 6<sup>th</sup> round is over. Count the points on your Picture board (see example p. 4). The player who scores the most victory points is appointed best photographer of *LOCO MOMO's* forest!



## Expansions

Want something more challenging? We offer two expansions that will add new objectives and will force you to diversify your strategy! You can play with either one of the expansions or with both.

### **Expansion A:** Endangered species and habitat

To protect them, make sure that the randomly drawn animal or habitats appear as little as possible on your pictures.

When setting the game up, simply place the Forest and Picture boards Advanced side up. Randomly draw one

of the 8 hexagonal tokens and place it on the Forest board on the intended location for expansion A.

You may then carry on with the normal rules.



At the end of the game, the players who have the least tokens matching the animal or color of the randomly drawn hexagonal token score 7 extra points.

#### **Extension B:** Acrobatic picture

These animals really can't keep still and have decided to put on a few stunts for the pictures.

When setting the game up, place both picture boards Advanced side up. Randomly draw one of the 5 flower-shaped Animal tokens. Next, place it on the Forest board on the intended location for expansion B.

You may then carry on with the normal rules.



At the end of the game, all players who successfully managed to place the animal of the token drawn on the last square of the top row score 5 extra points.



# Solo mode rules

You can also play LOCO MOMO by simply using the normal rules (expansions are not compatible with the solo mode).

See the following table for scoring:



Points	Photographer level
45 points or less	Have you thought about a career change? Because, obviously, photography is not your thing
46 to 55 points	You would make a good assistant photographer; you need a bit more practice before becoming a pro!
56 to 61 points	Nearly there! Your pictures are good, but you are not one of the greats yet.
62 points or more	Congratulations, you are appointed chief photographer of <b>LOCO MOMO</b> 's forest, your pictures will be published all around the world!



Celestia: THE must-have push-your-luck game



Chakra : A Zen vibe, a time to reflect in search of inner peace



Connecto: Dot-to-dot drawing reinvented for the entire family



Cartaventura: A collection of





### Credits

Authors: Leeny Liu / Leon Liu • Illustrator: Aisha Lee • Original publisher: Wonderful World • France and World publishing: BLAM • Editorial Director: Simon Villiot • Artistic Director:

Claude Lucchini • Project Manager: Aurélie Raphaël • Graphic Designer: Allison Machepy

• Translator: Martin Groene • Proofreader: Benedicte Sinturel

ogo Momo Once upon a time, in the enchanted forest of Loco Momo, there lived a group of friendly animals: mischievous rabbits which spent their time playing hide and seek, grumpy leopards which were always quarrelling, soft-hearted eagles which thought they were the coolest, shy bears which wanted to befriend everyone, and hyperactive ducks unable to sit One day, a mysterious camera is found in the forest. Everyone finds this new toy very interesting. To determine who it will belong to, the animals of the forest decide that the one to take the best picture will gain ownership of the camera. Who will be appointed as best photographer of Loco Momo?

## Components



→ 1 Forest board (1 Normal side, 1 Advanced side)



→ 4 Picture boards (1 Normal side, 1 Advanced side)



→ 105 Animal tokens



















# Setup

- 1 Each player takes a Picture board and place it in front of them, Normal side up.
- 2 Place the Forest board at the centre of the table. Normal
- 3 Shuffle the 105 Animal tokens in the bag then fill up each area of the Forest board with 4 Animal tokens randomly drawn from the bag.
- 4 The player who most recently went on a walk in the forest starts. You can also choose the starting player at random. The starting player takes both the 1st player token and the Sun token.
- 5 The starting player places the Sun token on the space marked with a 1 at the top left corner of the Forest board. They are responsible for moving the Sun token one number to the right at the beginning of each round.



# Goal of the game

You have 6 rounds to collect as many victory points as possible by cleverly placing your Animal tokens on your Picture board.

# How to play

Players play clockwise starting with the first player. A player's turn is composed of 2 phases. On your turn, you must first go through Phase 1, then Phase 2:

Phase 1: Pick one or several Animal token(s) from the Forest board

Phase 2: Place these tokens on your Picture board

## Phase 1: Pick one or several Animal token(s).

Choose one Animal token on the Forest board, move it to a new area, and there, take all the Animal tokens bearing the same background colour as the Animal token you just moved.





Important: Note that each animal has its own way of moving on the Forest board



→ Rabbit: It moves one area *clockwise*.



→ Leopard: It moves one area anticlockwise. 2



→ Eagle: It moves one area diagonally. 3



→ Bear: It stays in its initial area. 4



→ Duck: It moves clockwise to the next area containing at least one other duck. If there are no other ducks on the Forest board, it stays in its initial area.. (5)



## Phase 2: Place your Animal tokens for the picture

Once you have picked one or several Animal token(s), you must add them to your Picture board. One rule only applies: Animal tokens can be placed on any row, as long as they are placed farthest to the left as possible.

Once laid down, tokens can no longer be moved on your board. Points are scored at the end of the game with the following rules:

Count the number of different animal

2 points for 2 different animal species,

5 points for 3 different animal species,

9 points for 4 different animal species.

14 points for 5 different animal species.

For each group of animals of the same

species (regardless of colour) on this row,

2 points for 2 animals of the same species,

5 points for 3 animals of the same species,

9 points for 4 animals of the same species, 14 points for 5 animals of the same species

You score 3 points for each pair of animals

of the same species (regardless of colour)

placed one on top of the other within those

You score 4 extra points for each animal

of the two rows beneath (regardless of

You score **5 points** by column or row

RIRGB +5 | completely filled with tokens bearing the

token that matches the species of the pair

1 point for 1 animal species,

1 point for 1 animal,

two rows.

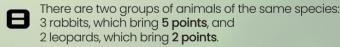
same colour.

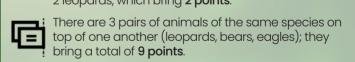
species (regardless of colour) on this row.

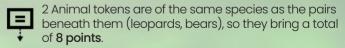




There are 4 different Animal tokens on this row, There are 4 different Animal toke so they bring a total of **9 points**.







r | RGB + 5 | Finally, 2 columns have been entirely filled with tokens of the same colour, so they bring a total of 10 points.

The player's final score is then 43 points!