Juerview

Fuel, align, and harmonize your Chakras. To this end, you have to capture the universe's positive energy, while alleviating the negative.

Components 4 individual boards to assemble

A game by Luka Krleža, art by Claire Conan.

kra

2-4 players 8+ 30 min



96 Energy crystals



20 Inspiration tokens



8 Plenitude tokens





1 First player token



3

(‡) (+) (+)

1.00

24 44

Each player connects the two parts of their individual board.

They get 5 Inspiration tokens . which they place on the bottom of their board.

For each player in the game, place 3 energy of each of the 8 colours in the bag:



Give the *First player* token to the player who looks the most nervous.



Reach the highest level of plenitude by placing three energy of the right colour on the corresponding Chakras.

Watch the rules video on chakra-game.com

between all the players. Randomly place 1 face down

Plenitude token on each of the 7 Karma spaces (top of the board).

back into the box.

The 8th Plenitude token is put back into the box, without showing its value to the players.

Place 1 energy, randomly drawn from the Universe bag, on each of the 9 Maya spaces (bottom of the board).

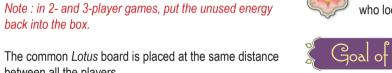


All the Meditation tokens are placed next to the Lotus board.

Each player closes their eyes and randomly takes one of the Meditation tokens, which they place on their board, next to the same-coloured Chakra.

From this moment on, and at any time during the game, the players can secretly look at the value of the Plenitude tokens for which they have the corresponding Meditation token.

Note: each token shows a value from 1 to 4, which indicates the number of plenitude points that a player wins when they have harmonized the corresponding Chakra (cf. page 5).



1 Universe bag

1 common "lotus" board



- 2 -



During their turn, the player performs one of these 3 actions: Receive or Channel energy OR Channel	 G	ame T	Turn	2000
energy OR energy OR ivienita	their	turn, the pla	ayer pe	
	OR		OR	Meditate
		9		

Receive energy

The player takes 1, 2, or 3 energy of different colours from the same Maya Flow (cf. example 1).

If a player wants to take energy from a flow that shows at least 1 negative energy (black), they must take it, with or without other energy of different colours (cf. example 2).

Important

Except for the negative energy, a player cannot have more than 3 energy of the same colour on their board

If the players realize that one of them has 4 of the same-coloured energy on their board, the player to

their right chooses which one of these 4 energy must be immediately put back in the Universe bag.

2 PLACE

All the energy that a player has taken must be placed in the same location: - 🥼 💿



• either on the Bhaqva Bubbles, above the purple Chakra: each bubble can hold only one energy;


• or directly on a Chakra, after having placed an Inspiration token in the notch next to the Chakra: each Chakra can hold up to 3 energy.

If there is already an Inspiration token in the notch, placing energy directly on this Chakra is no longer allowed.

3 REFILL



Refill the empty spaces of the *Lotus* board with new energy from the Universe bag.



According to ancient traditions, our vital energy must run freely in our body, and cross all of our seven energy points, called Chakras. Balance is reached by harmonizing one's *Chakras, and being careful that none of them become blocked.*



۵

In the left-hand flow.

the player may take:

🚳 or 🍓 or 🍓 🚳

In the central flow, the

player may take:

🥌 or 📣 🖄 or 📣 🔮

or 🍏 🔮 🥎

In the right-hand flow.

the player may take:

🍏 or 📣 🧑

S O Chanel energy



The player places one of their *Inspiration* tokens on one of the 8 Inspiration spaces of their board, if there is no token on it yet.

Then, they perform the corresponding action (detailed to the right).

MOVEMENT RULES

 All the moves indicated by the chosen action must be performed. If it is not possible, this action cannot be chosen.

• A move is allowed if there is a free space on each Chakra that you cross and/ or reach. Example 1: the orange energy cannot be moved.

 The indicated moves are not simultaneous: the player chooses in which order they are performed. Example 2: with the action (they can move the red energy down, and then the green energy can go

• If a Chakra is harmonized (cf. p.5), one energy can "skip" this Chakra and prevent it from counting towards the moves performed. Example 3: with the action when the orange energy can now move down directly to the vellow Chakra.

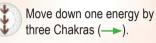
ACTIONS

Move down three energy by one Chakra (→).

23

S

Move down one energy by two Chakras, and another energy by one Chakra



Move up one energy by two 1 Chakras (------).

Move up two energy by one ′ Chakra (-----).

In the desired order, move down one energy and move up another energy by one

Move one energy up OR down by one Chakra

Discard one alleviated onergy (cf. next page) in the box, and then choose one energy from the Universe bag. You must place it in an available Bhagya Bubble.

HARMONIZE A CHAKRA

A Chakra is harmonized when a player has collected 3 energy of its colour on it.



Important! If an Inspiration token was placed in the notch next to the harmonized Chakra, the player immediately takes it back.

ALLEVIATE A NEGATIVE ENERGY

When a negative energy (black) reaches the "earth" (the area under the red Chakra), this energy is considered as alleviated. The number of alleviated energy that the "earth" can hold is unlimited.

Neditate

{] } TAKE

They take back all their Inspiration tokens placed on Inspiration spaces. Important! Meditating does not allow a player to take back the *Inspiration* tokens placed in the notches next to the Chakras.

They choose a new Meditation token. place it on their individual board next to the same-coloured Chakra, and secretly look at the corresponding Plenitude token. Note: a player can meditate even when all their Inspiration tokens are not used.

End of the game

The end of the game is triggered when a player has at least five harmonized Chakras at the end of their turn. The current round is finished, allowing all players the same number of turns (check the First player token for a reminder).

final scoring

The 7 Plenitude tokens placed on the Lotus board are revealed and each player counts their plenitude level (cf. detail of the different levels next page).

The players gain:

- 1 to 4 plenitude points for each harmonized Chakra;
- 1 plenitude point for each alleviated energy; Note: any negative energy still on the player's board do not count as negative points.

Harmonization bonus:

Each player counts, on their board, the number of aligned harmonized Chakras, from the bottom to the top. The player(s) with the most Chakras thus aligned gain(s) 2 plenitude points (cf. scoring example next page).

When a player meditates, they perform these 2 actions



{2}LOOK

- 5 -



10

10 🕋

6ª







Aishwarva has: (1) harmonized 5 Chakras. 2 aligned 2 Chakras, 3 alleviated 2 energy.



17 or more plenitude points: You are the Wise One: you have reached spiritual enlightenment! Now you must inspire your loved ones...

15 or 16 plenitude points: You are a great disciple: the pupil will soon surpass their master!

13 or 14 plenitude points: You are the blue butterfly, ready to take flight. You only need a few more flaps of your wings!

10 to 12 plenitude points: You are the chrysalis, ready to emerge.

8 or 9 plenitude points: Work in progress... you are the small cocoon

Less than 8 plenitude points: Run for a lavender and chamomile herbal tea. take a hot bath, and RELAX! Stress will not

BLAM! would like to thank:

Maryline, Ayurveda therapist and Yoga teacher in Annecy (France), and Vd. Chopade, Ayurvedic doctor and Yoga teacher in Puna (India) for their useful advice and constructive feedback on the game theme.

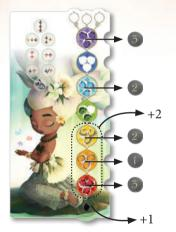
Scoring example



Indrani (left board on the picture below): 14 points

Manushi (right board on the picture below): 13 points

Note: Indrani (left) has aligned 3 harmonized Chakras (red, orange, and yellow). If Manushi (right) had managed to move her third yellow energy into the yellow Chakra, she would have aligned 4 Chakras, and would have gained the +2 Harmonization bonus.





Luka Krleža was born in Zagreb in 1982. He still works there as an architect and masseur. He practices Reiki, Yoga, and, of course, board games!

Luka would like to thank:

« My parents - Zlatko and Mercedes Krleža, my teacher Ana, all the guys from Geek Night, all the playtesters, and everyone at BLAM! team." ».

Translation : Pauline Marcel / Jason Boyd